

Architectural Series



Custom Skylight Designs with Endless Possibilities

Extensive line of configurations, finish colors, and glazing options.

The Architectural Series offers metal framed structural skylight systems for a dramatic look. Choose from our versatile configurations with a full range of glazing options including hurricane resistant glass. Available with a wide range of finish color options.

- Extensive line of configurations, finish colors, and glazing options.
- Fully customizable up to 40' wide at unlimited lengths.*
- Glazing options include hurricane rated, electrochromic, photovoltaic, and insulated glass, or cellular polycarbonate with or without aerogel fill.
- On-site engineering assistance and daylight analysis available.

OCTAGONAL SQUARE PYRAMID LOW PROFILE DOUBLE PITCH STRUCTURAL RIDGE SINGLE PITCH EXTENDED PYRAMID

Finish Colors



 $^{{}^*\!}Approximate span widths depending on configuration and load. Contact your local sales representative for more information. \\$



Left: Augusta, GA Hurricane Pinnacle 350 Framing System, Custom Half Extended Pyramid, 10' x 22', 4:12 Pitch. Glazing: 11/6" IG Hurricane Rated. Finish: Kynar 500 Hartford Green Interior with Copper Cladding Exterior. Right: **Boston, MA** Pinnacle 350 Framing System, Extended Pyramid, 10' x 22', 4:12 Pitch. Glazing: 11/16" IG. Finish: Kynar 500 Bone White Interior with Copper Cladding Exterior.



Above & Previous Page: **Arnold, MD** Pinnacle 350 Framing System, Structural Ridge, 7' x 17', 7' x 15', (2) 7' x 11', 13:12 Pitch. Glazing: 1%" IG. Finish: Custom Match Kynar 500 Silver. Pinnacle 350 Double Pitch, (3) 10' x 10', 13:12 Pitch. Glazing: 1%" IG. Finish: Custom Match Kynar 500 Silver.

Architectural Series





Left: Woodbridge, CT Custom Triangular Shaped Low Profile System. Glazing: 11/6" IG. Finish: Kynar 500 Colonial Gray. Right: Glass House in the Garden, New England Pinnacle 350 Framing System, Single Pitch, (2) 4' 10" x 13' 6", (1) 7' 6" x 13' 6", 2:12 Pitch. Glazing: 11/6" IG. Finish: Mill.



Extreme Makeover: Home Edition, East Setauket, NY Pinnacle 350 Framing System, Double Pitch, 12' x 36', 4:12 Pitch. Glazing: 11/6" IG. Finish: Kynar 500 Black.



Not So Big Showhouse, Orlando, FL Pinnacle 600 Framing System, Pyramid, 16'6", 4:12 Pitch. Glazing: 11/16" IG. Finish: Kynar 500 Aged Copper.




Left: Dallas, TX Pinnacle 600 Framing System, Segmented 16-Sided Polygon Dome, 30' 5" Diameter, 8' High. Glazing: 11/6" IG. Finish: Kynar 500 Quaker Bronze Exterior, Kynar 500 Bone White Interior. Right: Westerly, RI Classic Framing System, Custom 6' Hexagonal Pyramid, 7:12 Pitch. Glazing: 11/6" IG. Finish: Kynar 500 Colonial White.

Large Span Single Light Skylight





Self-Flashed Skylights



E-Class Skylights


Deck-Mounted Skylights - EF, EV, EVMS

E-Class – the 'More Sky Skylight' – is ready to go right out of the box with no mastic, no step-flashing, and no sealants. The one-piece curb frame and flashing design saves on installation time, and offers a larger glass area by mounting flush with the rough opening in the roof.

- Ready to install right out of the box with no assembly, step-flashing, mastic, or sealants.
- Deck-mounted Installs directly onto the roof.
- · Built in condensation control without the use of "weep holes".
- Replacements no reframing or changes to interior wall, and little to no trim work.
- Sizes are based on the rough opening in the roof.1
- Manual blinds available for standard sizes. Telescopic pole sold separately.




The E-Class one-piece vinyl extrusion features an impenetrable Ultraseal® water barrier for leak-proof performance with no mastic, step-flashing or sealants. Anchor brackets and screws are the only hardware. The brackets snap into the frame under the Ultraseal barrier and fasten to the roof deck.



and fasten to the roof deck.

Standard Sizes (CUSTOM SIZES AVAILABLE)







¹Model EF – Custom sizes up to 23 sq ft: Min RO: 14½" W or H; Max RO: 72" W or H. Model EV/EVMS – Custom sizes up to 15 sq ft: Min RO: 22½" W or H; Max RO: 48" H. Dimensions cannot be inverted for venting models 2254 or 3054 due to weight limitations of chain drive operator. For rectangular units, specify dimension parallel to roof ridge first (for example, model EF3046 can be EF4630). ²Fixed model EF only.



Curb-Mounted Skylights



Fixed & "Fresh Air" Skylights

Curb-Mounted - FCM, VCM, VCS

FCM Model

- · Integrated gaskets drain condensation to the outside.
- Streamlined exterior profile does not obstruct your roofline.
- A sunscreen accessory tray for standard site-built curbs allows for installation of VELUX Pick&Click!™ blinds.

VCM Model

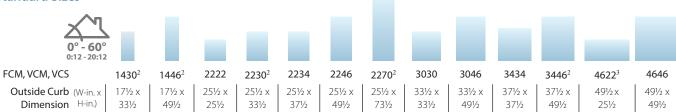
- Factory pre-finished white frames and sashes provide a high quality finish, eliminating the need to paint.
- Smooth-turning handles and rods to easily open skylights.

VCS Model

- With a 30% federal solar tax credit, you can receive an average of \$850¹ in federal tax savings.
- The skylight features a solar panel that captures available daylight to recharge a battery-powered operator and control system.
- Fitted with a rain sensor, your skylight will automatically close at the first signs of rain.
- Compatible with VELUX ACTIVE: your home's climate control and monitoring system.
- Clean, Quiet, and Safe glass is standard on all VCS models.


NEW FCM Energy Performance Model Fixed Curb-Mounted No Leak Skylight - FCM Manual "Fresh Air" **Curb-Mounted No** Leak Skylight - VCM KLI 110 Remote VELUX **ACTIVE** COMPATIBLE Solar-Powered "Fresh Air" Curb-Mounted No Leak Skylight - VCS

Standard Sizes




Factory-Installed Blinds

Ten factory-installed blinds are available, with most models available in either manual or solar powered. The solar-powered blind uses its own independent, built-in solar panel and power system and are eligible for a 30% federal tax credit.



 $^{^{\}rm 1}$ For more information visit: veluxusa.com/taxcredits. $^{\rm 2}$ Model FCM only. $^{\rm 3}$ Model VCS only.



VELUX America LLC 450 Old Brickyard Road PO Box 5001 Greenwood, SC 29648-5001 Tel 1-800-888-3589 Fax 1-864-943-2631 veluxusa.com whyskylights.com

Sales representative estimates:

Domes & Sun Tunnels: Commercial Inside Sales Team insidesales@velux.com

VMS: VMS Inside Sales Team commercial.sales@velux.com

Architectural Series and SkyMax: Estimating Team estimating@wascoproducts.com

Bringing light to life.



